VIGO

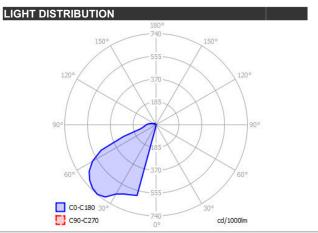
SPECIFICATIONS		
MOUNTING		WALL
POWER	[W]	4
LAMP		built-in LED
LUMINOUS FLUX*	[lm]	485
LIGHT COLOUR	[K]	3000
CRI		>80
BEAM ANGLE	[°]	-
AVERAGE LIFETIME	[h]	L80/B50.000
LUMINOUS EFFICACY	[lm/W]	121

POWER SUPPLY [V] [A] 220-240V AC 50/60 Hz
LED-DRIVER INCLUDED
DIMMING NO
THROUGH-WIRING YES

MATERIAL ALUMINUM INGRESS PROTECTION IP54 PROTECTION CLASS I NET WEIGHT [kg] 0,43 GROSS WEIGHT [kg] 0,45

COLOUR (HOUSING) WHITE ~RAL9003 COLOUR (HOUSING) BLACK ~RAL9005





*Luminous flux values are nominal LED data at a operating temperature of 25° C

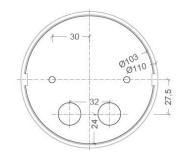
OPTIONS / OPTIONAL ACCESSORIES

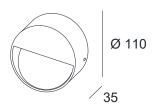
Colours

white black

MOUNTING DIMENSIONS

FIXTURE DIMENSIONS













DLS LIGHTING

